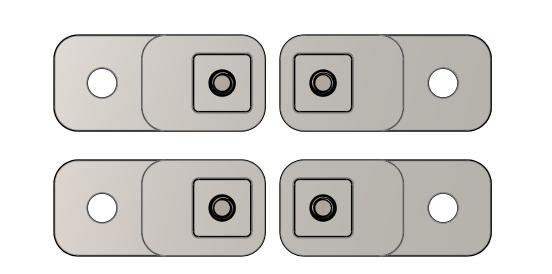
6	5	ţ		4 3	2		1	
				BOM Table				
	ITEM NO.	PART NUMBER	Rev.	Description	Material	FlameRating	Color	QTY.
	1	YH-91F	-	MOUNTING FOOT	PC	UL94V-0	LIGHT GRAY	4
	2	SCREWS-009	-	1/4-20 X .5, STAINLESS, FLAT HEAD, PHILLIPS DRIVE	SS			4

2



7

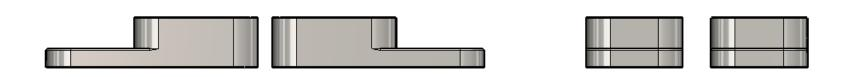
8

D

С

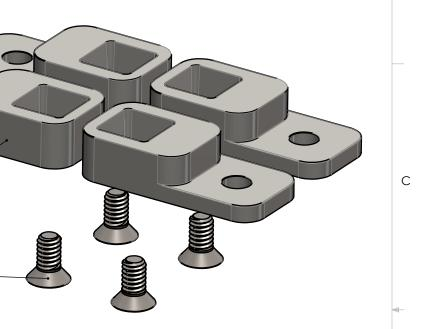
В

А



					UNLESS OTHERWISE SPECIFIED: PART	N
					DIMENSIONS ARE IN: INCHES[mm]	
					10EER/ 110EER/ 1100EF/111 122	
					TWO PLACE DECIMAL: ±.010 MATE	RIA
					IFREE PLACE DECIMAL: ±.005	
					PRINTED GRAPHICS: ±.010	
					PROPRIETARY AND CONFIDENTIAL THE INFORMATION CONTAINED IN THIS FLAM	ΕD
					DRAWING IS THE SOLE PROPERTY OF	
		RE	V. DESCRIPTION	ZONE BY APPR'D	DATE OR AS A WHOLE WITHOUT THE WRITTEN PERMISSION OF POLYCASE IS PROHIBITED. DRAW	/NI
				REVISIONS	CAD FILE: YH-91 CHECK	
8	7	4	5	1	3	
0	/	0	5	4	5	

D



В

