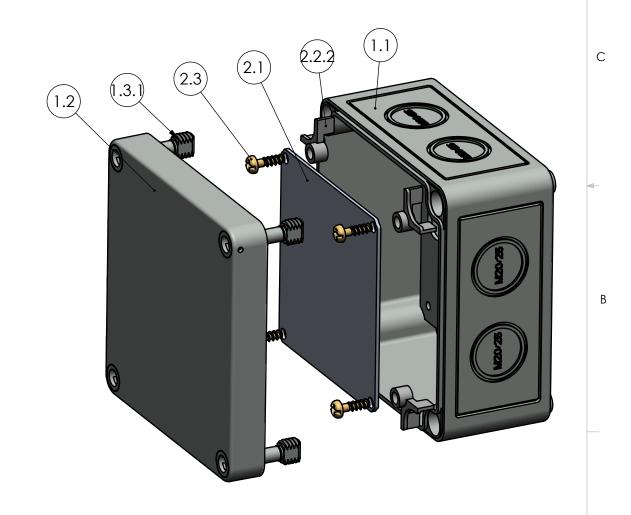


BOM Table ITEM NO. PART NUMBER QTY. Rev. Description SK-14-02 SK-14B-02 BASE COVER SK-14C-02 .2 1.3 SK-KIT-03 HARDWARE KIT 1.3.1 SCREWS-014 ASSEMBLY FASTENER 4 1.3.2 SK-CAP-02 SCREW HEAD CAP MOUNTING PLATE KIT SK-14K SK-14P MOUNTING PANEL SPACERS WITH RUNNER 2.2 SK-97S 2.2.1 SK-97S-02^SK-97S **CAPTIVE BOSS** 2.2.2 CORNER BOSS SK-97S-01^SK-97S 2.3 SCREWS-024 M3.85x1.8 SPAX X 13mm, PAN HEAD, PHILLIPS/SLOTTED

3



SECTION B-B

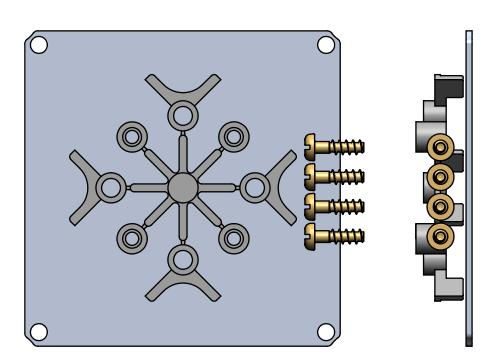
NOTES:
1. PANEL KIT AND ENCLOSURE ARE SOLD SEPARATELY

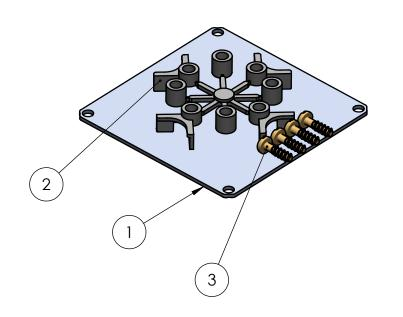
						1
1	REVISED PANEL		C.C.B.	C.C.B.	9/29/2017	PC
REV.	DESCRIPTION	ZONE	BY	APPR'D	DATE	PE
	REVISIONS	-				СА

UNLESS OTHERWISE SPECIFIED: DIMENSIONS ARE IN: INCHES [mm] TOLERANCES: ANGULAR: ±2° PART NO. SK-14KA TWO PLACE DECIMAL: ±.010
THREE PLACE DECIMAL: ±.005
PRINTED GRAPHICS: ±.010 MATERIAL PROPRIETARY AND CONFIDENTIAL SIZE FLAME RATING ENCLOSURE W/PANEL KIT REV THE INFORMATION CONTAINED IN THIS DRAWING IS THE SOLE PROPERTY OF B POLYCASE. ANY REPRODUCTION IN PART OR AS A WHOLE WITHOUT THE WRITTEN NAME DATE DRAWN D.M.F. 10/21/2015 CHECKED B.M.B. 10/23/2015 SCALE: 1:1.5 PERMISSION OF POLYCASE IS PROHIBITED. SHEET 1 OF 1 AD FILE: SK-14KA

7 6 5 4 3

			BOM Table		
ITEM NO.	PART NUMBER	Rev.	Description	Material	QTY.
1	SK-14P	1	MOUNTING PANEL	AL 5052-H32	1
2	SK-97S	-	SPACERS WITH RUNNER	PS	1
3	SCREWS-024	-	M3.85x1.8 SPAX X 13mm, PAN HEAD, PHILLIPS/SLOTTED	Q\$t36-3	4





1	REVISED PANEL		C.C.B.	C.C.B.	9/29/2017	
REV.	DESCRIPTION	ZONE	BY	APPR'D	DATE	
	REVISIONS					С

5

DIMENSIONS ARE IN: INCHES [mm] TOLERANCES: ANGULAR: ±2° TWO PLACE DECIMAL: ±.010 THREE PLACE DECIMAL: ±.005 PRINTED GRAPHICS: ±.010 PROPRIETARY AND CONFIDENTIAL THE INFORMATION CONTAINED IN THIS DRAWING IS THE SOLE PROPERTY OF POLYCASE. ANY REPRODUCTION IN PART OR AS A WHOLE WITHOUT THE WRITTEN PERMISSION OF POLYCASE IS PROHIBITED. CAD FILE: SK-14K

UNLESS OTHERWISE SPECIFIED:

PART NO. SK-14K MATERIAL

SIZE FLAME RATING NAME DATE DRAWN D.M.F. 10/16/2015 CHECKED B.M.B. 10/22/2015 SCALE: 1:1

1305 CHESTER IND. PARKWAY AVON, OHIO 44011-1083 U.S.A. PH#: 1-800-248-1233, 440-934-0444 FAX#: 440-934-0088

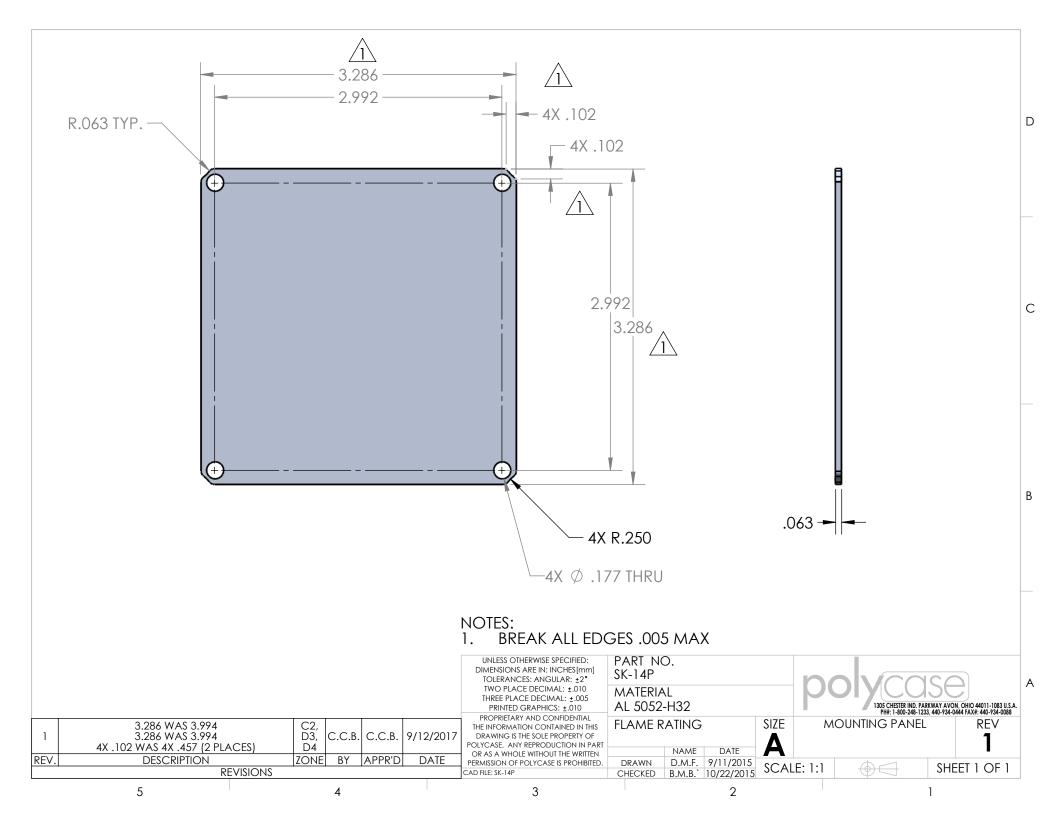
MOUNTING PLATE KIT

REV

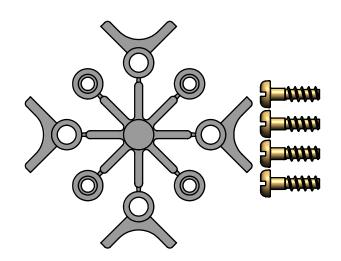
С

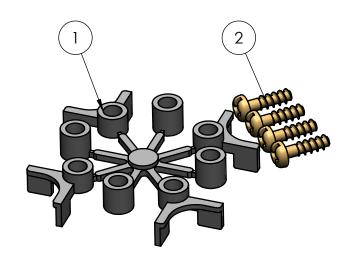
В

SHEET 1 OF 1



BOM Table					
ITEM NO	D. PART NUMBER	Rev.	Description	Material	QTY.
1	SK-97S	-	SPACERS WITH RUNNER	PS	1
2	SCREWS-024	_	M3.85x1.8 SPAX X 13mm, PAN HEAD, PHILLIPS/SLOTTED	QSt36-3	4





UNLESS OTHERWISE SPECIFIED: DIMENSIONS ARE IN: INCHES[mm] TOLERANCES: ANGULAR: ±2° TWO PLACE DECIMAL: ±.010 THREE PLACE DECIMAL: ±.005 PRINTED GRAPHICS: ±.010 PROPRIETARY AND CONFIDENTIAL THE INFORMATION CONTAINED IN THIS DRAWING IS THE SOLE PROPERTY OF POLYCASE. ANY REPRODUCTION IN PART OR AS A WHOLE WITHOUT THE WRITTEN PERMISSION OF POLYCASE IS PROHIBITED. CAD FILE: SK-97

PART NO. SK-97 MATERIAL

SIZE FLAME RATING NAME DATE DRAWN D.M.F. 9/16/2015 CHECKED B.M.B. 9/17/2015

2

1305 CHESTER IND. PARKWAY AVON, OHIO 44011-1083 U.S.A. PH#: 1-800-248-1233, 440-934-0444 FAX#: 440-934-0088 REV

SPACER KIT

С

REV. DESCRIPTION ZONE BY APPR'D DATE REVISIONS

SCALE: 1:1

SHEET 1 OF 1