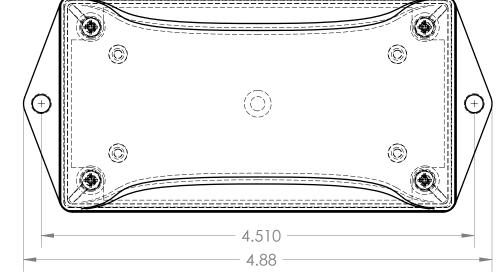
	7 6		5		4		3		
							BOM Tak	ble	
			ITEM NO.	PART NUMBER			DESCRIPTION		
			1	ID-2406BFMB	BASE WITH	I MOUNTING FLA	anges, with mo	DUNTING BOS	SES, BL
			2	ID-2406BPMB	BASE WITHO	UT MOUNTING F	LANGES, WITH I	MOUNTING BO	DSSES, I
			3	GS-2410BP			CASE, BLACK		
			4	SCREWS-HL1-BR		THREAD FORM	ING ASS'Y SCRE	W: 1.00 INCH	
0			١	SCREW (SCRE	WS AVAILABLE 5: WITH FLANGE	CEPT A 4-1/4 THREAI FROM POLYCASE) E, WITHOUT FLANGE			∼ID-2

6



8

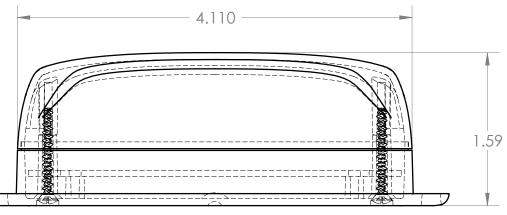
D

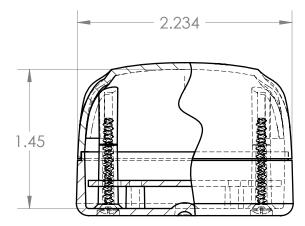
С

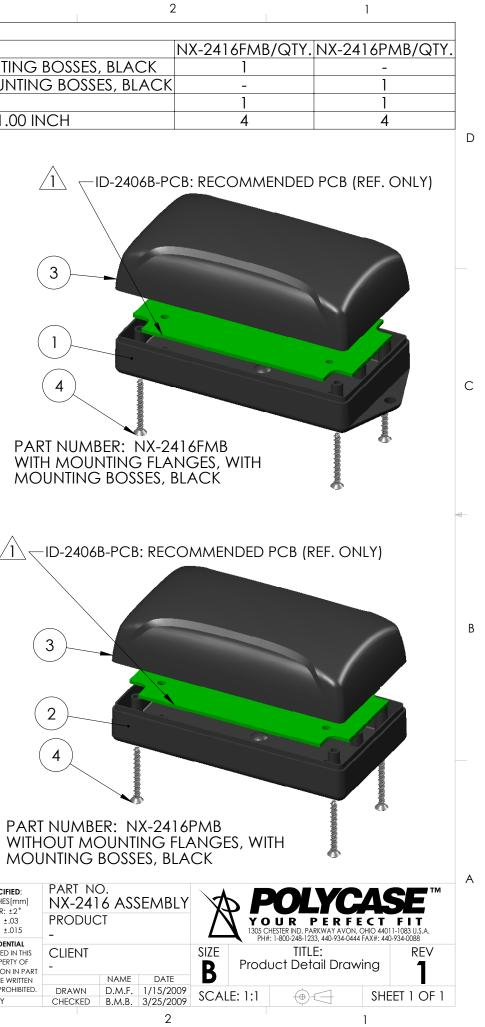
В

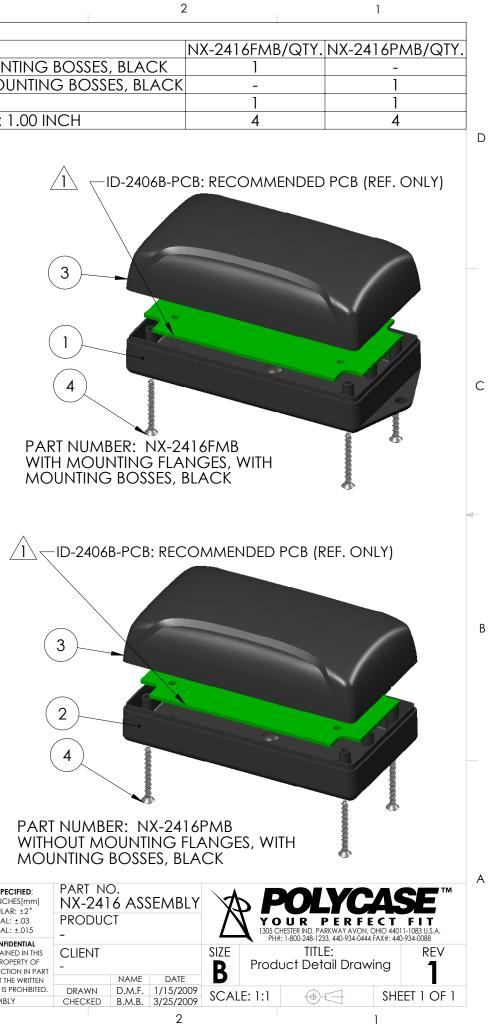
А

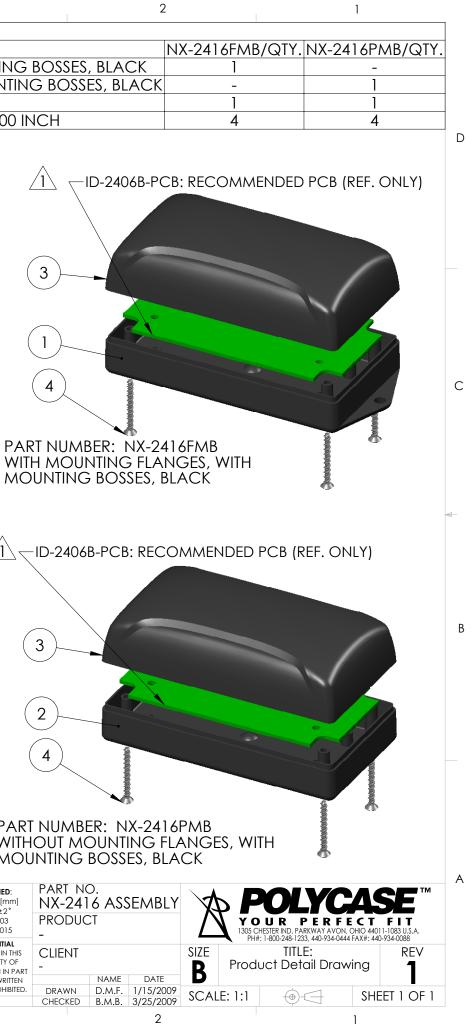
8



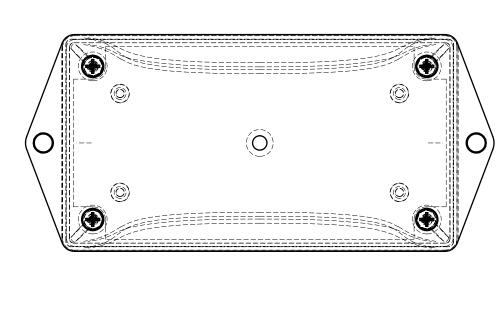








						UNLESS OTHERWISE SPECIFIED: DIMENSIONS ARE IN: INCHES[mm] TOLERANCES: ANGULAR: ±2°	part no. NX-2416 AS		
	TWO PLACE DECIMAL: ±.015 THREE PLACE DECIMAL: ±.015							PRODUCT	
						PROPRIETARY AND CONFIDENTIAL THE INFORMATION CONTAINED IN THIS DRAWING IS THE SOLE PROPERTY OF	CLIEN	Γ	
1	ADDED ID-2406B-PCB RECOMMENDED PCB	B2 D2	D.M.F.	B.M.B.	3/12/2009	POLYCASE. ANY REPRODUCTION IN PART	- NAME		
REV.	DESCRIPTION	ZONE	ΒY	APPR'D	DATE	OR AS A WHOLE WITHOUT THE WRITTEN PERMISSION OF POLYCASE IS PROHIBITED.	DRAWN		
REVISIONS						CAD FILE: NX-2416 ASSEMBLY	CHECKED B.M.B.		
	5		1	1		3			



7

