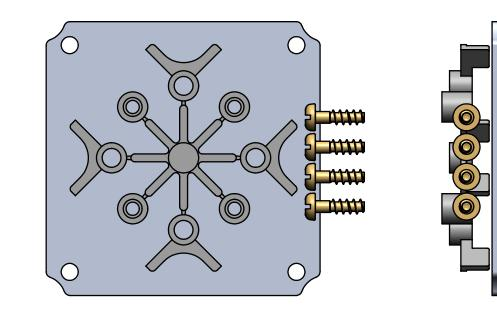
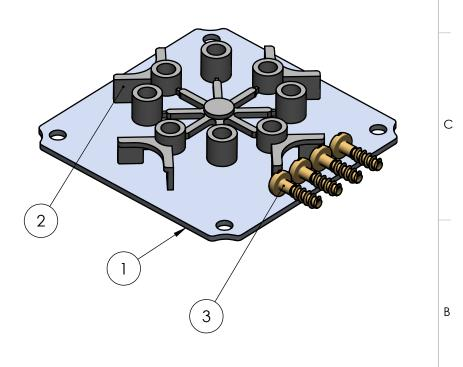
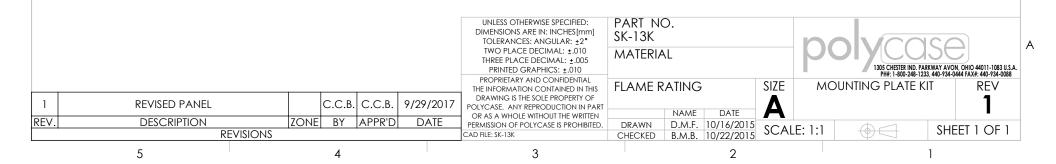


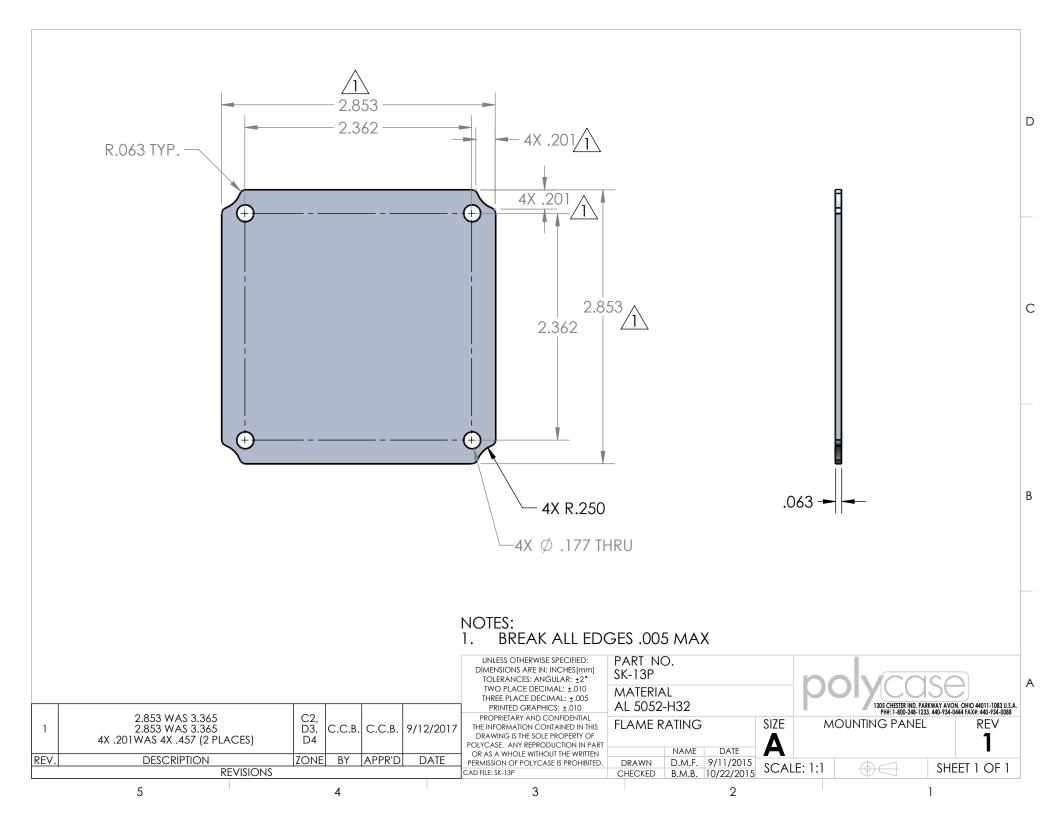
2		
Description	QTY.	
Description	1	
BASE	1	
COVER	1	
HARDWARE KIT	1	D
ASSEMBLY FASTENER	4	
SCREW HEAD CAP	4	
	1	
MOUNTING PANEL SPACERS WITH RUNNER	1	
CAPTIVE BOSS	4	
CORNER BOSS	4	
PAX X 13mm, PAN HEAD, PHILLIPS/SLOTTED	4	
		B
CLD D.M.D. 10/23/2013	0.44011-1083.U.S.A. XX#: 440.934-0088 REV <b>1</b> 1 OF 1	А
2		

BOM Table								
ITEM NO. PART NUMBER Rev.				Description	Material	QTY.		
1 SK-13P 1				MOUNTING PANEL	AL 5052-H32	1		
	2	SK-97S	-	SPACERS WITH RUNNER	PS	1		
	3	SCREWS-024	-	M3.85x1.8 SPAX X 13mm, PAN HEAD, PHILLIPS/SLOTTED	Q\$t36-3	4		

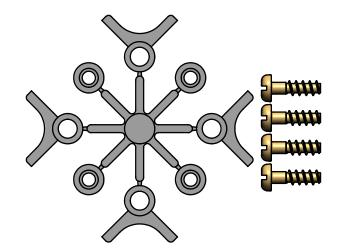


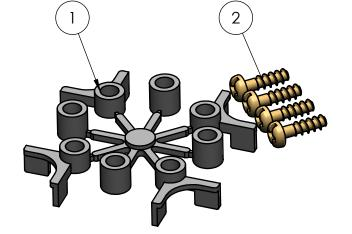






BOM Table									
	ITEM NO.	PART NUMBER	Rev.	Description	Material	QTY.			
	1	SK-97S	-	SPACERS WITH RUNNER	PS	1			
	2	SCREWS-024	-	M3.85x1.8 SPAX X 13mm, PAN HEAD, PHILLIPS/SLOTTED	QSt36-3	4			





С

В

А

						UNLESS OTHERWISE SPECIFIED: DIMENSIONS ARE IN: INCHES[mm] TOLERANCES: ANGULAR: ±2°	PART NO SK-97	Э.				$\sim$	
						TWO PLACE DECIMAL: ±.010 THREE PLACE DECIMAL: ±.005 PRINTED GRAPHICS: ±.010	MATERIAL		P	KWAY AVON, OHIO 44011-1083 U.S 3, 440-934-0444 FAX#: 440-934-0088	5.A.		
						PROPRIETARY AND CONFIDENTIAL THE INFORMATION CONTAINED IN THIS DRAWING IS THE SOLE PROPERTY OF POLYCASE. ANY REPRODUCTION IN PART	FLAME R	ATING	SIZE		SPACER KIT	REV	
REV.	DESCRIPTION	REVISIONS	ZONE E	BY APPR'D	DATE	OR AS A WHOLE WITHOUT THE WRITTEN PERMISSION OF POLYCASE IS PROHIBITED. CAD FILE: SK-97	DRAWN CHECKED	D.M.F. 9/16/201 B.M.B. 9/17/201	5 SCAL	.E: 1:1	$\bigcirc \bigcirc$	SHEET 1 OF 1	_
	5			4		3		2				1	